The Pacific Pipeline

The Monthly Newsletter of Pacific Pump and Power, Distributor of Godwin Pumps[®]

Rental • Sales • Service


March 2009



Basic Hydraulics and Portable Pump System Design Course # 225

We are planning to teach this course during the week of May 10th. This course has received state approval, and consists of two parts: four hours of classroom training and two hours of practical training with pumping equipment. There is a written test and a hands-on troubleshooting test where students find the faults on a pump and repair them. If you are interested in this course and would like to sign up or want additional information, please give us a call at 672-8198 or send an email to sales@pacificpumpandpower.com.





Course # 225 at the State of Hawaii Training Center in Honolulu

Course # 225 Certificate

HWEA Conference 2009

Thanks to all who stopped by to visit our booth this year at the Hawaii Water Environment Association Conference, Feb 4-5. There was a great turnout of visitors and vendors as well as all the team members who participated in the Operations Challenge. The OPS Challenge combined five equally weighted skills tests in the Collections, Laboratory, Maintenance, Process Control, and Safety Events. Congratulations to the City and County's Septic Soljahs who won the challenge and will be going to nationals at WEFTEC later in the year.







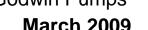
Our booth at the HWEA Conference 2009



OPS Challenge Maintenance, Safety and Collections Events



The Pacific Pipeline






The Monthly Newsletter of Pacific Pump and Power, Distributor of Godwin Pumps® Rental • Sales • Service **March 2009**

58 Pumps, Generators and Light Plants Available for Rent or Purchase in Hawaii

| Pump Type | Quantity Available | Pump Model and Description |
|--|-----------------------|--|
| Godwin Dri-Prime CD Series Pumps, High Volume, Medium Head, Large Solids-Handling Capabilities | 32 AVAILABLE | DPC300 12" Diesel, up to 5000 gpm or up to 115' of head DPC300 12" Electric, up to 4000 gpm or up to 115' of head CD225M 8" Diesel, up to 3100 gpm or up to 183' of head CD225M 8" Electric, up to 3100 gpm or up to 175' of head CD150M 6" Diesel, up to 1700 gpm or up to 160' of head CD103M 4" Diesel, up to 1000 gpm or up to 170' of head CD100M 4" Diesel, up to 750 gpm or up to 115' of head CD80M 3" Diesel, up to 450 gpm or up to 93' of head |
| Godwin HL Series, High Head Pumps with Solids-Handling Capabilities | 7 AVAILABLE | HL5M 6" Diesel, up to 1450 gpm or up to 500' of head HL80M, 3" Diesel, up to 450 gpm or up to 325' of head |
| Godwin Heidra Hydraulic Submersibles | 2 AVAILABLE | HS150VSG 6", Diesel, up to 1600 gpm or up to 160' of head HS100TD 4", Diesel, up to 800 gpm or up to 130' of head |
| Godwin Sub-Prime Electric Submersibles | 7 AVAILABLE | •GSP600SV, 8", up to 3650 gpm or up to 82' of head •GSP160HV, 6", up to 1200 gpm or up to 115' of head •GSP55, 4", up to 550 gpm or up to 75' of head |
| Godwin Wet-Prime Gas Trash Pumps | 1 AVAILABLE | •GTP80HX, 3" |
| Godwin Versamatic Diaphragm Pumps | 7 AVAILABLE | Versamatic Air Operated E3, 3", up to 260gpm Versamatic Air Operated E2, 2", up to 155gpm Versamatic Air Operated E4, 1½" x 1¼", up to 70gpm |
| Toyo Dredge Pumps | 2 AVAILABLE | DL-4 3" Submersible, Electric, 30gpm or up to 27' of head DL-1 2" Submersible Electric, 130gpm or up to 30' of head |
| Godwin Power Diesel Generator Sets | 1 AVAILABLE | • 26kW-R Series, Critically Silenced |
| Gasoline Generator Sets | 1 AVAILABLE | • 3000 Watt, Portable Honda Model |
| Godwin Portable Light Towers | 3 AVAILABLE | •GLT 416, 4000 Watts, Coverage of 5-7 acres |
| Road Ramp Crossings | 10 AVAILABLE | •4", 6", 8" and 12" Road Ramps Crossings |
| Hydraulic Hoses | 800 FEET | • ¼", ½", ¾" and 1" Hydraulic Hose with Couplers |
| Heavy Duty Hoses | 7000 FEET | • 2", 3", 4", 6", 8", and 12" Heavy Duty Suction and Discharge Hose Available with Quick Disconnect Fittings |
| Bauer Light Weight, Ouick Disconnect Pipe | 6000 FEET | •4", 6", 8", and 12" Bauer Light Weight Quick Disconnect Pipe in 10' and 20' Lengths |
| Pump Accessories | 4000 IN STOCK | Bauer and Camlock Fittings from 2-12" Available |
| 18" HDPE Pipe | 2000 FEET | • 18" DR 26 and 18" DR 32½ HDPE Pipe |
| Pump Parts | 1100 IN STOCK | Common Wear Parts for all Pumps Already in Stock |
| Cherne Pipe Plugs | 12 AVAILABLE | •4-8", 8-12", 12-24", 15-30", 24-36" and 24-42" with Protective Sleeves and Poly-Lift Line Inflators |

For immediate assistance please contact:



Patrick Baker Operations Manager (808) 721-0264 pbaker@hawaiipumps.com



Paul Leonard Equipment Manager (808) 375-2395 pleonard@hawaiipumps.com

